

eNavFit/PET Overview

eNavFit Overview Brief



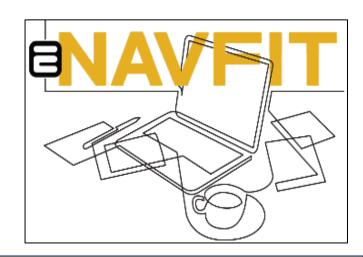
May 2023

PERS-3, Navy Personnel Command



Agenda

- Understanding eNavFit
- NAVFIT98A Challenges
- eNavFit Features
- eNavFit Operations
 - · Online, Intermittent, Disconnected
- eNavFit Support Products
- Questions/Comments



UNCLASSIFIED

2



What is eNavFit?


Connecting NAVFIT98A policy ONLINE

Does not change policy

Automates & streamlines multiple key processes

Released RC on 27 Dec 21, AC on 15 Feb 22

NAVFIT98A target **sunset** 31 Dec 2023



UNCLASSIFIED

3



NAVFIT98A Challenges

- NAVFIT98A Challenges:
 - High EVAL/FITREP rejection rate: Over 100k reports a year!
 - \circ FY22 = 26%
 - o FY21 = 23%
 - \circ FY20 = 24%
 - Manual scanning into the Official Military Personnel File
 - ~90 days for validation/ record entry
 - NPC manually reviews ~750k documents a year
 - Program based on a 25-year-old unsupported platform
 - Requires downloading old software
 - Wet-signed paper-copy submission via postal service
 - All other branches have been online for years
 - Routing (PII/CUI, file types, security restrictions)



eNavFit Features

- Decreased rejection rate by 14% in 2022
- Capability (Modes of Operation):
 - Connected fully web-enabled via BOL
 - Intermittent downloaded, worked on offline, uploaded
 - Disconnected fillable "Smart" .PDF EVAL/FITREP & Summary Sheet
- Electronic routing, review, and notifications
- Digital signatures
- Electronic submission to NPC
- Built-in policy validation
 - Highlights errors prior to submission (12% rejection rate and dropping)
- Reports can be initiated by Member, Trusted Agent, or Reporting Senior
- General blocks auto-populate: name, paygrade, Ship/Station, UIC, report type, end date, Command Achievements

UNCLASSIFIED

5



Browser Requirements (Must Do)







DUE TO AN NMCI DEFAULT, ENAVFIT WILL NOT FUNCTION PROPERLY IN MICROSOFT INTERNET EXPLORER OR EDGE





UNCLASSIFIED

6



Update BOL Email (Must Do)

- Notifications are only effective if all users have ensured their email is up-to-date in BOL
- eNavFit email member search is linked to BOL email

[Applica	tion List] [Update Info] [FAQ] [Privacy Policy] [Sign Out]	
	BOL Application Menu	
	Advancements/Selection Boards	10
	Application (FORMAN) Status	10
	[ARPR/ASOSH Online	0
	CCA/FITREP/Eval Reports CO/XO/CMC Advancement/Selection Board Verification	Ö
	CWAY - Sallor Self-Service	ő
	(ESSBD (Submit letter to SelBoard)	ŏ
	Individual Medical Readiness (IMR) Status	ŏ
	JOIN	Õ
	Military Locator System	0
	Name Change	0
	Naval Register	0
	[NavPers Legacy and PERSTEMPO	0
	Navy Personnel Command Document Services	0
	Navy-Marine Corps Mobilization Processing System (NMCMPS) - View IA/ADSW orders	0

	Update Personal	Information			
Contact Information					
Phone Commercial:	55555555	Ext.	Example: 9019221585 (No Dashes)		
Phone DSN:			Example: 9019221585 (No Dashes)		
Primary Email:	davy.s.jones.mil@u	s.navy.mit	Example: firstname.lastname@navy.mil		
Secondary Email:	djlocker@gmail.con	n			
	<u> </u>	Command Information			
	Organization/Com				
		mano:			
	Billet Title:				
		Update Info Reset			



Where is eNavFit?

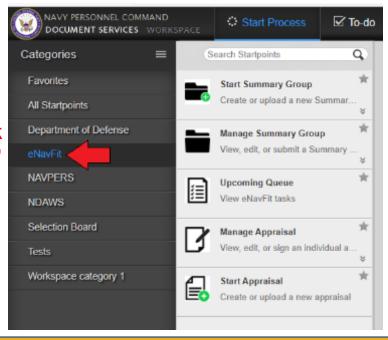
Proceed to BUPERS Online

www.BOL.navy.mil

Click "eNavFit Program"



Click "eNavFit"



UNCLASSIFIED

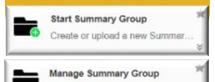
8



User Roles

Reporting Senior

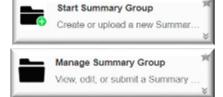
All summary groups
must have a
Reporting Senior
regardless of the
number of reports.
The reporting
senior must review
and sign each
report prior to
submission to NPC.



View, edit, or submit a Summary

Trusted Agent

The Reporting Senior can assign a Trusted Agent to act on their behalf (admin officer). Trusted Agents have access to all Reporting Senior summary groups. A Trusted Agent cannot sign on behalf of a Reporting Senior.



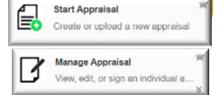
Reviewer

Reviewers may be the rater, senior rater, or someone in the members chain of command who can provide insight into the member's performance.



Member

All summary groups must have a member regardless of the number of reports.
The member is who the performance appraisal is being created for.

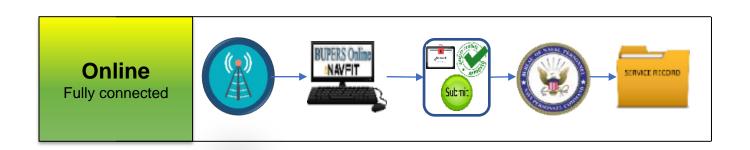




eNavFit Online

Users have consistent access to the internet and requisite browser.

Can draft, route, validate, digitally sign, and submit to NPC for submission to OMPF.

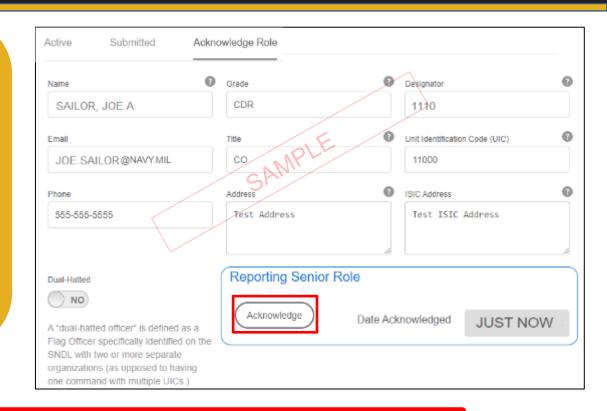




Reporting Senior Acknowledgement (Must Do)

- Reporting Seniors must acknowledge their role
- Cannot be found as a Reporting Senior until complete
- Only required once, or when info changes
- Hit "Submit"!

Submit



NOTE:

ONLY the Reporting Senior is to acknowledge their role as the reporting senior, this CANNOT BE DELEGATED – it is linked to the BOL account and DOD ID.

UNCLASSIFIED

Submit



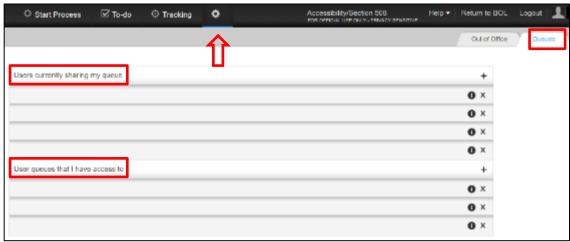
Assigning a Trusted Agent (Likely Must Do)

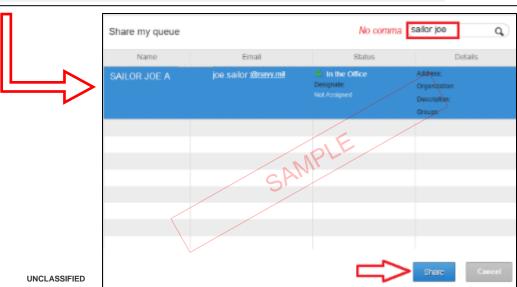
- Trusted Agent (TA)
 assigned by Reporting
 Senior
- Shares NPC Doc Services Queue and complete admin tasking on their behalf
- Can manage all aspects of eval process, aside from RS sign
- Hit "Start Process"!



NOTE:

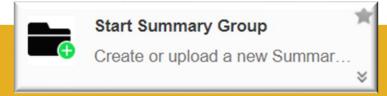
If more than one trusted agent (or the reporting senior) are accessing the same summary group via "Manage SG", the one who saves first will overwrite the other user's changes.



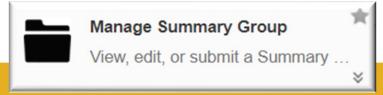




Summary Group Menus



- Reporting Senior/Trusted Agent creates summary group
- Summary group data auto-populates each report
- Once member added, a "shell" is report built



- Reporting Senior/Trusted Agent can modify summary groups
- Can change:
 - o summary group status
 - o assign alternate signatures
 - submit to NPC



Appraisal Menus



Start Appraisal

Create or upload a new appraisal

- Allows member to provide report input
- If not created within a summary group, will be orphan:
 - Maintained in Queue for reporting senior, creator, and member
 - Once summary group created, report absorbed



Manage Appraisal

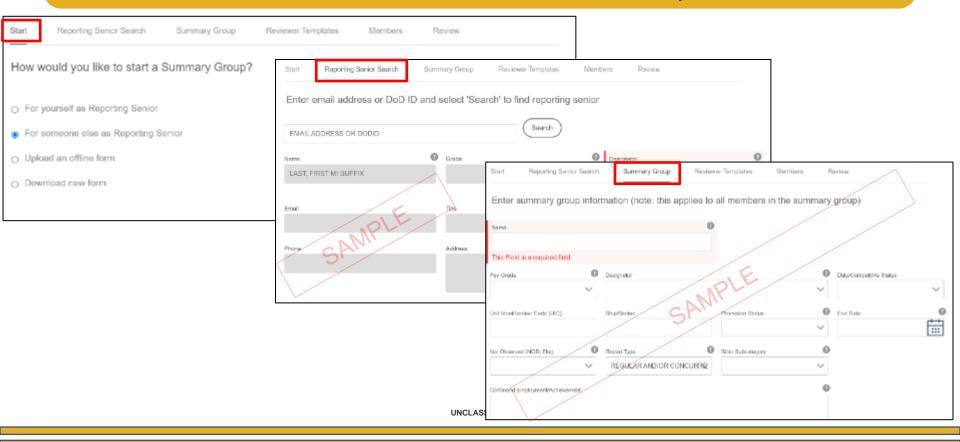
View, edit, or sign an individual a...

- Allows report access, updates, digital signature by:
 - Reporting Senior
 - Trusted Agent
 - Reviewers
 - Members



Creating a Summary Group

- All reports require a Summary Group
- Created by Reporting Senior or Trusted Agent
- Can add members and Reviewers within Reviewer Templates





Assigning Reviewers

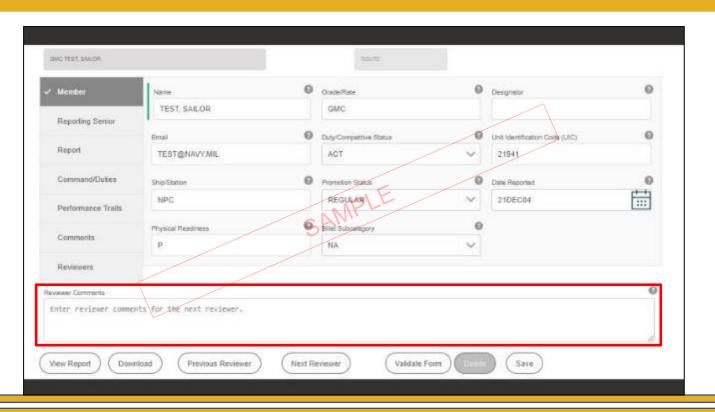
- Reviewer templates create separate reviewer list[s]
- Templates used for divisions or departments
- Created by Reporting Senior or Trusted Agent
- Members or reviewers may add additional Reviewers





Reviewer Comments

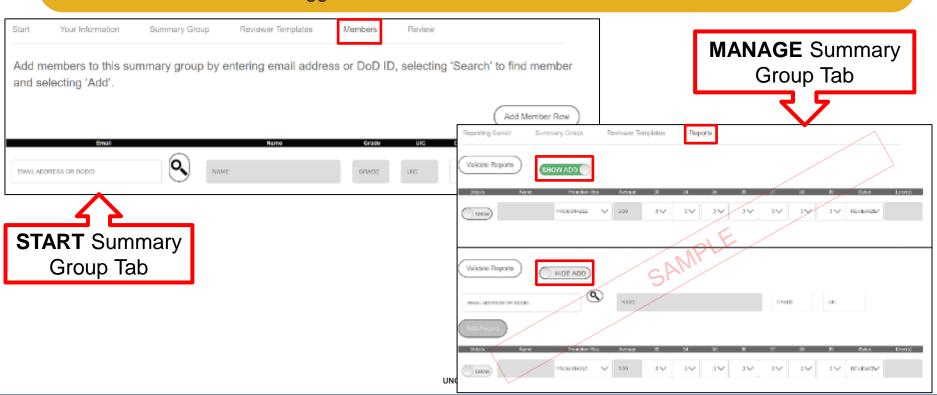
- Viewed in Route status
- Leave comments if you are a reviewer (will not display your name, must self-identify)
- Members or reviewers may add additional Reviewers
- Once "Next Reviewer" selected, out of queue/ can no longer access





Assigning Members

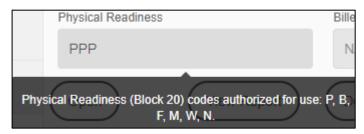
- Members added to a summary group by Reporting Senior or Trusted Agent
- "Shell" report built automatically
- Orphan reports absorbed if it meets existing summary group criteria (same Reporting Senior, paygrade, designator, etc.)
- Must click "Show Add" toggle to add additional members



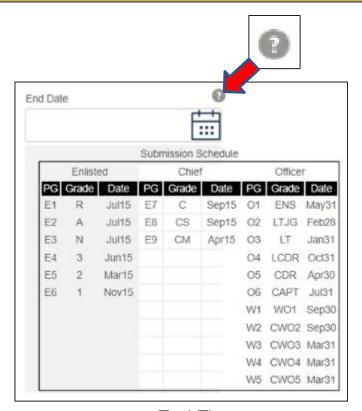


Tool Tips and Help Text

- Built-in tool tips and help test with summarized policy notes to aid users
- Tool-tips are accessible by clicking on the "?" found next to the field name



Policy-driven tips



Tool-Tips

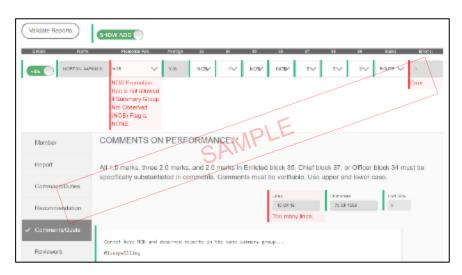


Error Validations

eNavFit and the offline .PDF have built-in error validations that prompt the user to make corrections prior to submission to NPC.

FITNESS REPORT & COUNSELING	G RECORD	(W2-O6) Sele	ct an Action
. Name (Last, First MI Suffix)	2. Cirade / Rate	3. Designator	4. Dat 1058N
	L/I	• 1110	******
 ACL FIS INACT AT/ADSW/265 6, UIC 7, Ship / St 	ation	8. Promotion Status	9. Ding Reprint (1996/000)
88401			
Demaion for Report	-1-	Period of Report (1774/000	0.0)
0. Periodic 11. Detachment of 12. Reporting Senior	As Special	Fi. From:	15. Tec
6. Not Observed Report Type of Report	11	20. Physical Readiness	21. Billet Subartegory (if any
17. Regular 18. Concurrent	19. Ops Cdr		
2. Reporting Senior (Last, 14 MI) Warning: leveScript Window - eNewFit Ru	Ie VIOLATION		27. DoD ID/95N
 Command employment and your Town cannot be signed, the follow 	wing fields must be pop-	ulated	
W			
5. ACT FTS INACT AT/A	DSW/265		
7. Ship / Station			
9. Primary / Colleteral / Watchstudi 8. Promotion Status			
15. To:			
21. Billet Subcategory (if any)			
17. Regular			
18. Concurrent			

Offline Error Validation (Smart .PDFs)



Online Error Validation (NPC Document Services)



Summary Group & Appraisal Statuses

Status	Description	Pass Requirement
Active	Initial Status	
*Route	Route appraisal to first Reviewer in the Reviewer Template	
Reviewed	All reviews completed	
*Sign	Ready to be signed	Document must pass validation
Signed	All required signatures on report	Report signed by all users or alternate signature(s) provided
Completed	All appraisals in summary group have passed validation, are signed, and ready to be submitted to NPC PERS for processing	
Submitting	Submission to NPC in progress	Summary group completed
Submitted	Summary group submitted to NPC	

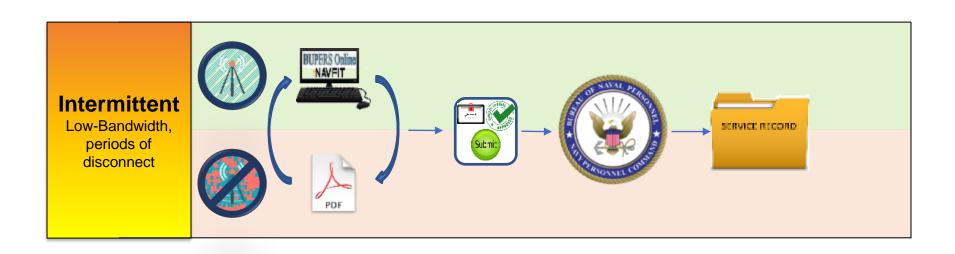
NOTE:

The only time a summary group status should be manually shifted is from "Active" to "Route" and "Reviewed" to "Sign". All other status updates occur automatically, and manually shifting into other status' will cause errors.



eNavFit Intermittent

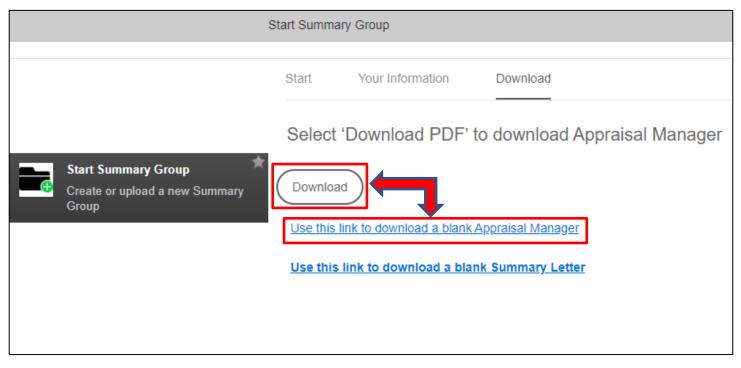
- Summary Group created in eNavFit
- "Appraisal Manager" downloaded "Smart" .PDF
- · Continue working summary group offline
- Uploading back into eNavFit when internet restored for continued processing





Intermittent Appraisal Manager Blank Form

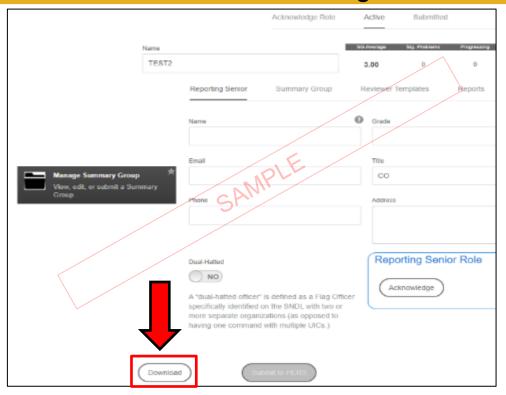
- Downloaded from eNavFit > Start Summary Group > Download
- Form will be labeled "eNavFit-FEManager"





Intermittent Appraisal Manager Download Existing Summary Group


- Downloaded from eNavFit > Manage Summary Group > Active
 > Open (applicable SG) > Download
- Form will be labeled "eNavFit-FEManager-XXX"





Intermittent Appraisal Manager

- Report will look different than a normal EVAL, CHIEF EVAL, FITREP
- Only meant for intermittent operations must be returned to eNavFit
- Can add or delete reports as required





Intermittent Appraisal Manager

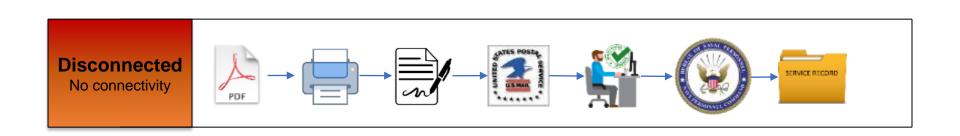
- Once all appraisals added and updates made, ensure to Save
- Upload back into eNavFit (Start Summary Group > Upload an offline form
 - > Browse and Upload) ensure to wait until fully uploaded
- Summary group can then be accessed via "Manage Summary Group"

	Start Summary Group	Details Form	
Start Summary Group Create or upload a new Summary Group	Start		
	How would you like to start a Summary Group?		
	O For yourself as Reporting Senior	aNavEit	
	 For someone else as Reporting Senior Upload an offline form 	SINGALIF	
		Browse and Upload File name	Max Attachments Max Size (KB) 3 2,000
	NOTE: To see upload progress or remove enclosures, sele	ect the Attachments tab in the upper right corner.	



eNavFit Offline

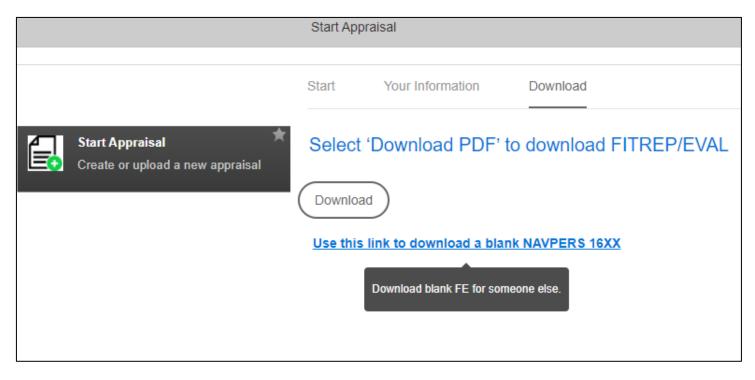
User has no access to the internet. Capable of drafting, wetsigning, and completing a dynamic (Smart) .PDF form that has built-in error validation (16XX). User submits a wet-signed appraisal and Summary Sheet to NPC via postal mail.





Download Blank Offline Appraisal – NAVPERS 16XX

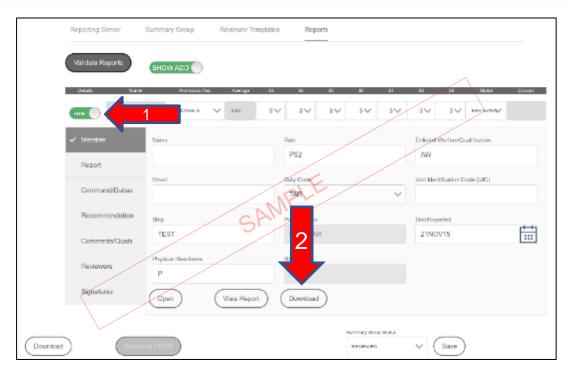
- Downloaded from eNavFit > Start Appraisal > Download
- Form will be labeled "eNavFit-NAVPER16XX"
- * Ensure to Download BEFORE losing connectivity





Download Existing Appraisal

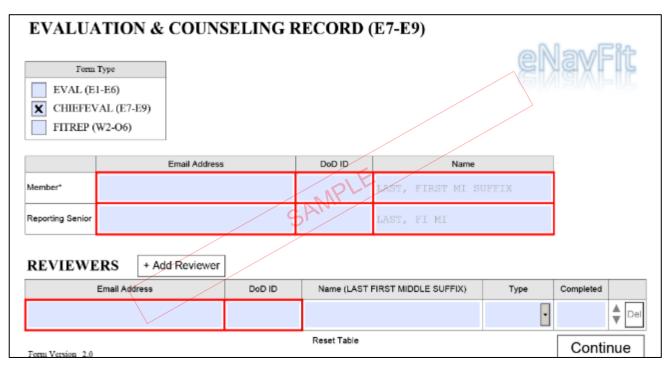
- eNavFit > Manage SG > Active > Reports > Download button
- Form will be labeled "eNavFit-NAVPER16XX-Member's Name"
- * Ensure to Download BEFORE losing connectivity





Offline Form – NAVPERS 16XX

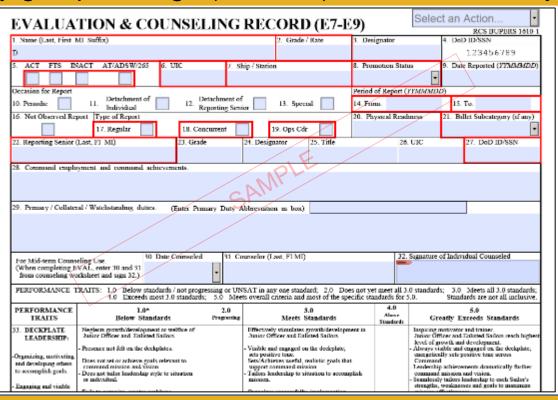
- 16XX Form renders EVAL, CHIEF EVAL, & FITREP
- Must input Member email, name, & DODID
- Select "Continue" to render the selected form





Offline Form – NAVPERS 16XX

- Policy validation and tool-tips built into the form, like in eNavFit
- Embedded "Input Report" (aka brag sheet)
- Form[s] must be wet-signed and mailed to PERS
- Summary group average (block 45) must be manually entered

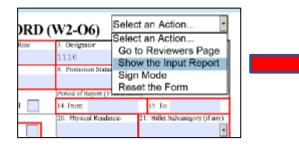





NAVPERS 16XX Input Field (Brag Sheet)

- Accessed from the NAVPERS 16XX form
- Select "Show the Input Report" from the "Select an Action" menu
- Provides 25 fields to prompt Sailors for input (i.e. the brag sheet)

NAVPERS 16XX

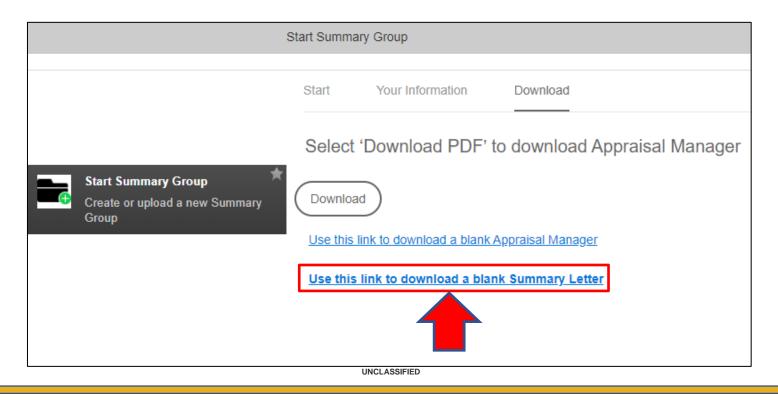






Offline Form – Summary Letter

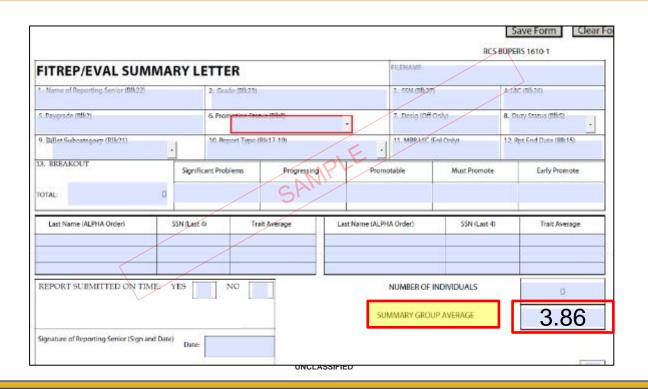
- Downloaded from eNavFit > Start Summary Group > Download
- Form will be labeled "NAVPERS_1610-1_Rev11-11" (has not changed – same as on MyNavy HR website)
- * Ensure to download BEFORE losing connectivity





Offline Form – Summary Letter

- Summary Letter must be manually populated
- Once all Performance averages entered, summary group average will be calculated to input on each appraisal






Support Materials




User Guide 3.0




SAAR How-to Video Tutorial Series




https://www.mynavyhr.navy.mil/Career-Management/Performance-Evaluation/eNAVFIT/





FAQs



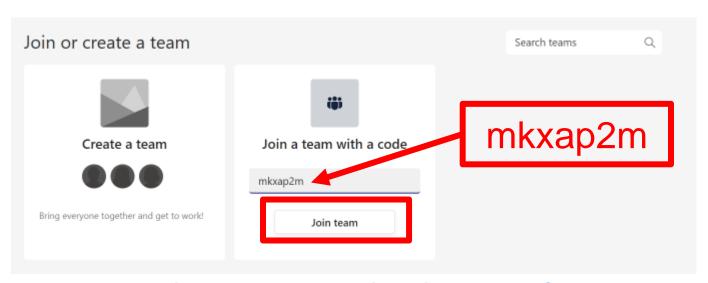
Quick Reference Card



Join us on FS Teams!

The eNavFit Training Team is here to help!

- 1. While logged into FS Teams, click the "Teams" icon on the left, then "Join or create a team" in the bottom left corner.
- 2. Enter the code **mkxap2m** and click "Join Team".



All sessions recorded and available in the Teams Channel!



Questions/Comments

